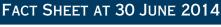
ORBIS SICAV JAPAN EQUITY FUND YEN & EURO CLASSES





Independent Rating

The Fund is designed to remain fully invested in Japanese equities. It aims to earn higher returns than the Japanese stockmarket, without greater risk of loss, and has a benchmark of the TOPIX Index, including income measured in Japanese yen or hedged into euro. Orbis manages the following classes in this Fund:

Orbis SICAV Japan Equity (Yen) is predominantly exposed to the Japanese yen. Orbis SICAV Japan Equity (Euro) hedges its currency exposure into euro.

	Yen Class	Euro Class
Price	¥3,800	€25.24
Size	¥170 billion	€159 million
FX Rate	¥/\$ 101.33	\$/€ 1.3695
Minimum	\$50,000	
Load	None	

Weekly (Thursday) 1.5% p.a. ± up to 1.0%, based on 3 Fee year rolling performance vs. benchmark

Morningstar OBSR Analyst RatingTM Silver

PORTFOLIO

Commentary

Despite a lacklustre performance in the first half of this year, the Japanese stockmarket is still about 75% higher than it was in mid-November 2012 when the "Abenomics" rally began following an election announcement. In the short term, Abenomics has unquestionably been good news for the profitability of many Japanese companies, but returns on equity remain lower in Japan than in other

developed markets. Investors hoping for lasting improvements in profitability are now focused on the third "arrow" of Abenomics-structural reform. We do not know whether these measures, if enacted, will bring returns on equity in Japan to the level of other developed markets, but importantly we don't need to know in order to find attractive stocks. Two good examples are drugstore operators Sundrug and TSURUHA Holdings, which your Fund has held for years. By reinvesting in store rollouts, both companies have grown revenues and earnings more quickly than the broader market. Dependable shares like these can lag racier stocks in bull markets, but over the long term—and full market cycles—we believe they can deliver superior risk-adjusted returns for your Fund.

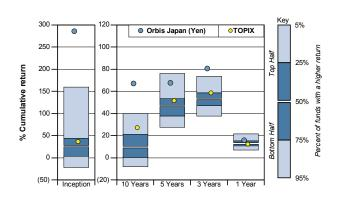
Sector Allocation

	% of Fund	% of TOPIX
Consumer Non-Durables	32	20
Cyclicals	29	42
Financials	23	15
Information and Communications	14	7
Technology	1	14
Utilities	0	2
Total	100	100
May not sum due to rounding		

Top 10 Holdings (%)

INPEX	9.3	Nippon Television Holdings	4.9
NKSJ Holdings	8.3	Sumitomo Mitsui Fin.	4.8
Nissan Motor	6.5	Dai-ichi Life Insurance	4.8
Sumitomo	6.1	Sundrug	4.6
Mitsubishi	5.6	Japan Tobacco	4.4
		Total	59.3

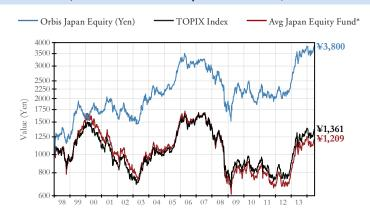
Ranking within Japan equity fund peer group



TRACK RECORD

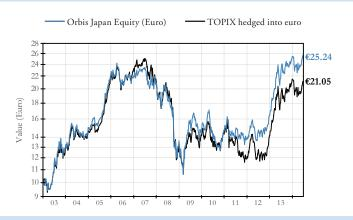
Dealing

Value of ¥1,000 invested at inception on 1 January 1998 (dividends reinve



*See Notices page for important disclosure about the Average Japan Equity Fund.

Value of €10 invested at inception on 1 January 2003 (dividends reinvested)



Performance in class currency (net of fees)

	Orbis		Avg Japan		Orbis	TOPIX
% Returns	Japan	TOPIX	Equity	Quartile	Japan	hedged
Annualised	(Yen)	Index	Fund*	Ranking	(Euro)	into euro
Since Inception (1 Jan 1998)	8.4	1.9	1.2	1		
Since Inception (1 Jan 2003)					8.4	6.7
Latest 15 years	5.0	0.7	(0.5)	1		
Latest 10 years	5.1	2.4	0.7	1	5.1	3.5
Latest 5 years	10.6	8.6	7.6	1	9.7	8.0
Latest 3 years	21.2	16.7	14.7	1	20.1	15.2
Latest year	14.1	13.6	12.1	1	13.6	12.8
Not annualised						
Calendar year to date	(0.7)	(1.9)	(3.4)		(0.7)	(2.1)
Latest quarter	4.7	5.1	4.7		4.9	5.3
Latest month	3.2	5.3			3.3	5.3
Risk Measures (Since inception,	month end	prices)				
Maximum drawdown	52%	56%	64%			
Annualised monthly volatility	18.8%	18.2%	20.1%			
Beta vs TOPIX	0.9	1.0	1.0			
Tracking error	10.1%	0.0%	6.7%			

The value of shares in the Fund may fluctuate and is not guaranteed. When making an investment in the Funds, an investor's capital is at risk. This Fact Sheet does not constitute a financial promotion, a recommendation, an offer to sell or a solicitation to buy shares or units of the Orbis Funds.

Orbis Investment Management (B.V.I.) Limited

(Licensed to conduct investment business by the Bermuda Monetary Authority)

Contact details for Allan Gray: Tel 0860 000 654 or +27 (0)21 415 2301 Fax 0860 000 655 or +27 (0)21 415 2492 info@allangray.co.za www.allangray.co.za

NOTICES

Legal Notices

Returns are net of fees, include income and assume reinvestment of dividends. While we have endeavoured to ensure the accuracy of the information herein, such information is not guaranteed as to accuracy or completeness.

Collective Investment Schemes (CIS) are generally medium to long-term investments. The value of participatory interests may go down as well as up and past performance is not a reliable indicator of future results. Fluctuations or movements in exchange rates may cause the value of underlying international investments to go up or down. CIS are traded at ruling prices and can engage in borrowing and scrip lending. A schedule of fees and charges and maximum commissions is available on request from Allan Gray Unit Trust Management (RF) Proprietary Limited, a member of the Association for Savings & Investments SA. Commission and incentives may be paid by investors to third parties and if so, would be included in the overall costs. The Fund is priced weekly. Figures quoted are for the periods indicated for a ¥1,000 and €10 investment, using NAV-NAV prices, with income distributions reinvested. Performance is quoted in yen and euro currency terms. A prospectus is available on request from Allan Gray Unit Trust Management (RF) Proprietary Limited. Certain capitalised terms are defined in the Prospectus.

Fund Information

Prior to 29 November 2002 the Orbis SICAV Japan Equity Fund—Yen class was a British Virgin Islands investment company, Orbis Japan Equity (Yen) Fund Limited.

The country and currency classification for equity securities follows that of third party benchmark providers for comparability purposes. Based on a number of factors including the location of the underlying business, Orbis may consider a security's classification to be different and manage the Fund's exposures accordingly.

Fund Minimum

The Orbis Japan Equity Strategy is currently accepting subscriptions of at least US\$50,000 from both qualified new investors and existing investors in other Orbis Funds.

Clients investing via Allan Gray, which includes the Allan Gray Investment Platform, an Allan Gray investment pool or otherwise through Allan Gray Nominees remain subject to the investment minimums specified by the applicable terms and conditions.

Sources

TOPIX Total Return Index: Tokyo Stock Exchange. TOPIX hedged into euro is calculated by Orbis using an industry-standard methodology using the TOPIX Total Return Index which is in yen. No further distribution of the TOPIX data is permitted.

Average Fund data source, Peer Group ranking data source and Morningstar OBSR Analyst Rating: © 2014 Morningstar. All Rights Reserved. Such information (1) is proprietary to Morningstar and/or its content providers; (2) may not be copied or distributed; and (3) is not warranted to be accurate, complete or timely. Neither Morningstar nor its content providers are responsible for any damages or losses arising from any use of this information. *The latest Morningstar data for 19 June 2014 has been extended to reflect the move in the World Index through 30 June 2014 for periods greater than one month. Returns for shorter periods are not shown as high price volatility and late fund reporting may cause them to be significantly restated.

Notice to Persons in the European Economic Area

The Orbis SICAV Japan Equity Fund (which includes Yen and Euro Classes), a sub-fund of Orbis SICAV, a UCITS IV compliant Luxembourg fund, is admitted for public marketing in Ireland, Luxembourg, the Netherlands, Norway and the United Kingdom. Persons located in any other European Economic Area member state will only be permitted to subscribe for shares in the Fund under certain circumstances as determined by, and in compliance with, applicable law.